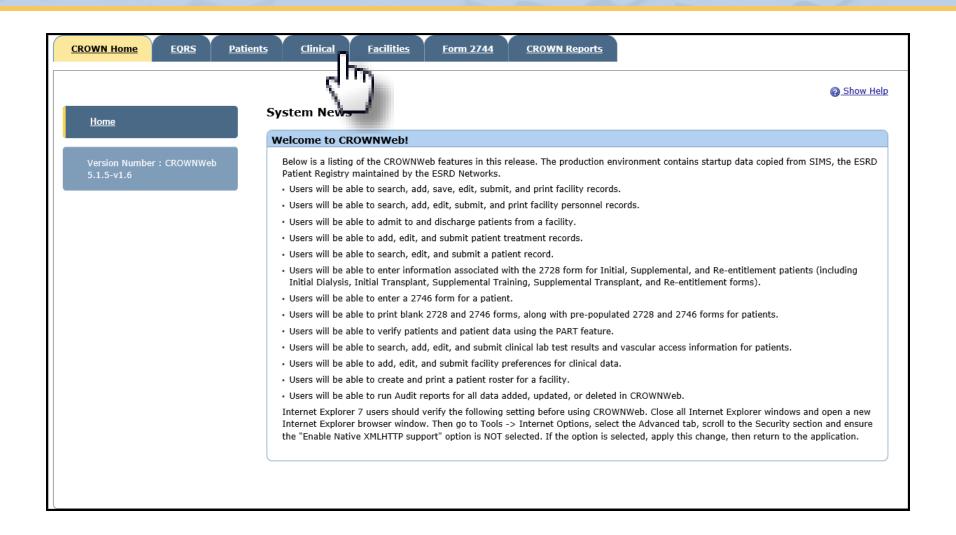
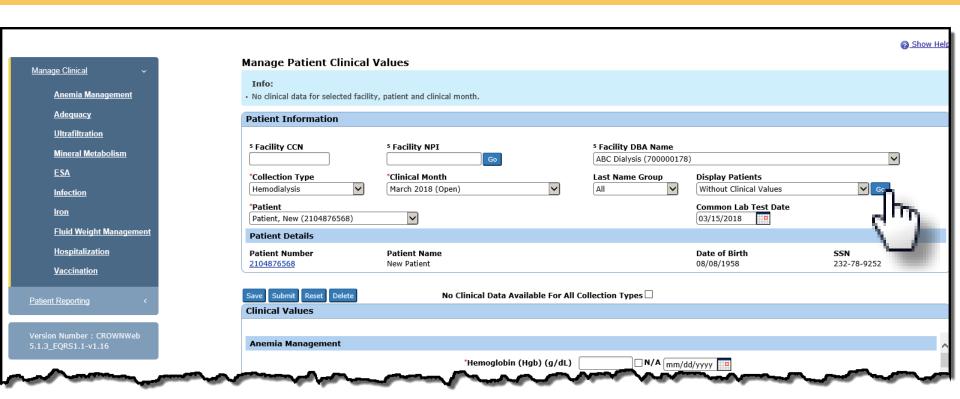


Entering Clinical Information

CROWN Home - Click Clinical



Manage Patient Clinical Values



Anemia Management

Anemia Management	
*Hemoglobin (Hgb) (g/dL)	10.0 N/A 05/20/2017
*Ferritin (ng/mL)	2000 N/A 05/20/2017
*Iron Saturation (TSAT) (%)	60 N/A 05/20/2017 □
*Reticulocyte Hemoglobin (CHr) (pg	30 N/A 05/20/2017

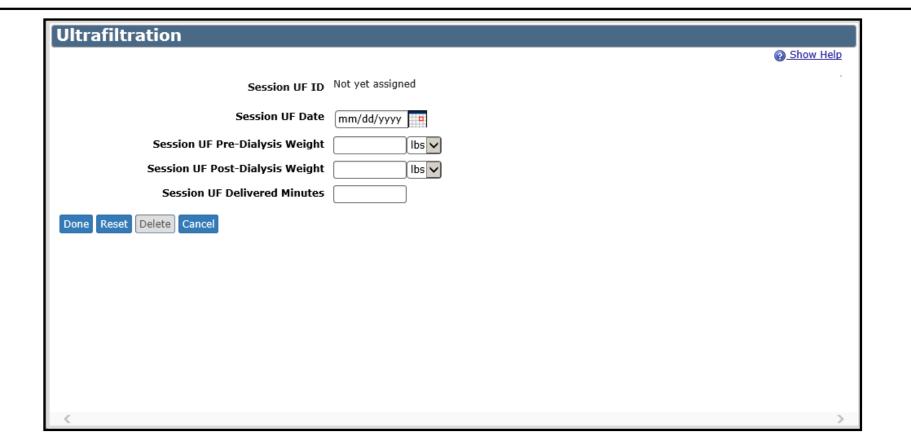
Adequacy

Adequacy	
*Kt/V	1.2 N/A 05/20/2017
Kt/V Method	UKM (Urea Kinetic Modeling)
*Blood Urea Nitrogen (BUN) Pre-Dialysis (mg/dL)	
*BUN Post-Dialysis (mg/dL)	35 □ N/A
*Pre-Dialysis Weight	162 □ N/A [lbs ✓
*Post-Dialysis Weight	155 N/A Ibs V
*Delivered Minutes of BUN Hemodialysis Session	240 N/A
*Height	72 N/A in V
*Serum Creatinine (mg/dL)	123.45 N/A 05/20/2017
*Normalized Protein Catabolic Rate (nPCR)	123.45 N/A 05/20/2017
Total Number of Dialysis Sessions During the Clinical Month	13

Ultrafiltration

Ultrafiltration					
Session UF ID	Session UF Date	Session UF Pre-Dialysis Weight	Session UF Post-Dialysis Weight	Session UF Delivered Minutes	^
3336177	03/17/2018	181 lbs	177 lbs	240	
<u>3336176</u>	03/13/2018	182 lbs	175 lbs	240	





Mineral Metabolism

Aineral Metabolism	
*Phosphorus (mg/dL)	10 N/A 05/20/2017
Phosphorus Method	Serum 🔻
*Uncorrected Calcium (mg/dL)	10.0 N/A 05/20/2017
*Corrected Calcium (mg/dL)	7.5 N/A 05/20/2017
*Serum Albumin (g/dL)	3.5 N/A 05/20/2017
Serum Albumin Lower Limit (g/dL)	2.7 N/A
Serum Albumin Lab Method	BCG V N/A

ESA

ESA	
*ESA Administered	Yes N/A 05/20/2017
*ESA Agent Prescribed	Epoetin Beta N/A
Other ESA Agent Prescribed	
*ESA Monthly Dose	15000 N/A Units V
Other ESA Monthly Dose Measure	
ESA Route	SC (Subcutaneous)

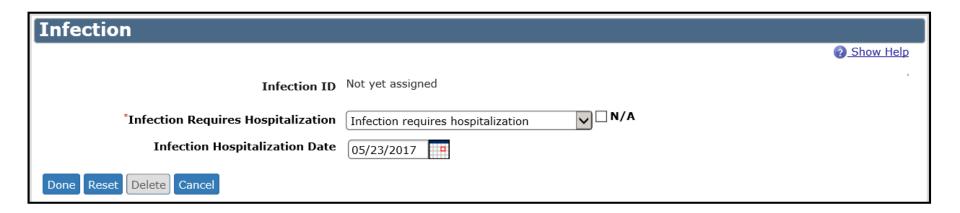
ESA Date – Date of the most recent prescription

ESA Monthly Dose:

- Incenter Patients Amount actually administered
- Home Patients Amount Prescribed

Infection





Iron

Iron	
*Intravenous (IV) Iron Administered	Yes N/A 01/01/2017
*Intravenous (IV) Iron	Iron Sucrose (Venofer) ✓ N/A
Other Intravenous (IV) Iron	
*Intravenous (IV) Iron Dose	5000 N/A mg V
Other Intravenous (IV) Iron Dose Measure	
*Oral (PO) Iron Prescribed	Oral Iron Prescribed N/A 01/01/2017
*Oral (PO) Iron	Ferrous Fumarate N/A
Other Oral (PO) Iron	
*Oral (PO) Iron Dose	5000 N/A mg V
Other Oral (PO) Iron Dose Measure	

Iron Date – Date of the most recent prescription

Iron Dose:


- Incenter Patients Amount actually administered
- Home Patients Amount Prescribed

Fluid Weight Management



Hospitalization

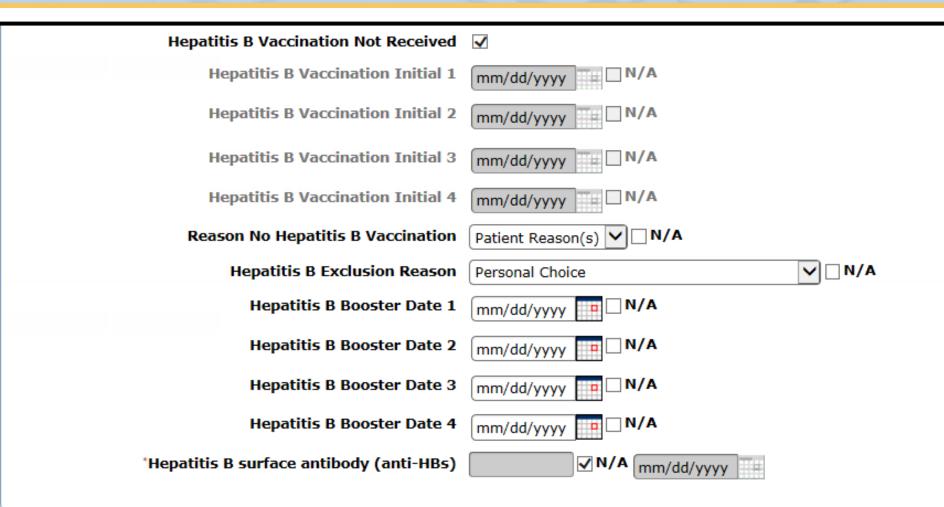
Hospitalization				
Hospitalization ID	Admission Date	All Hospital Visits	Name of Hospital	Discharge Date
dd □N/A				



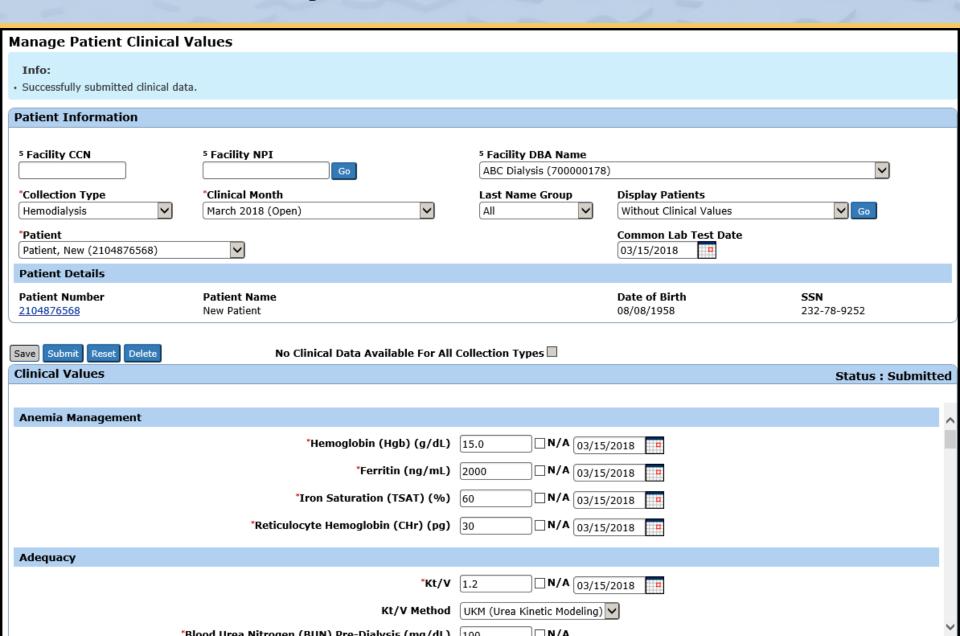
Vaccination

Vaccination	
*Administration of Influenza Vaccination Documented	Yes
Influenza Vaccination Date	06/2015
Where Influenza Vaccination Received	Documented Outside Facility
Reason No Administration of Influenza Vaccination Documented (Select one or more reasons)	Medical Reason: Allergic or Adverse Reaction Other Medical Reason Declined Other Reason Outside vaccination reported but no documentation Vaccine data not available
*Administration of PPSV23 Pneumococcal Vaccination Documented	No V
Most recent PPSV23 Vaccination Year	YYYY
Where PPSV23 Pneumococcal Vaccination Received	
Reason No Administration of PPSV23 Pneumococcal Vaccination Documented (Select one or more reasons)	Medical Reason: Allergic or Adverse Reaction Other Medical Reason Declined Other Reason Outside vaccination reported but no documentation Vaccine data not available
*Administration of PCV13 Pneumococcal Vaccination Documented	No V
Most recent PCV13 Vaccination Year	YYYY
Where PCV13 Pneumococcal Vaccination Received	lacksquare
Reason No Administration of PCV13 Pneumococcal Vaccination Documented (Select one or more reasons)	Medical Reason: Allergic or Adverse Reaction Other Medical Reason Declined Other Reason Outside vaccination reported but no documentation Vaccine data not available

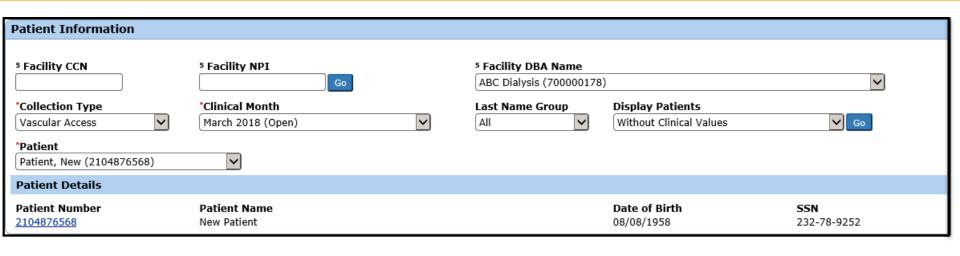
Vaccination (Continued)

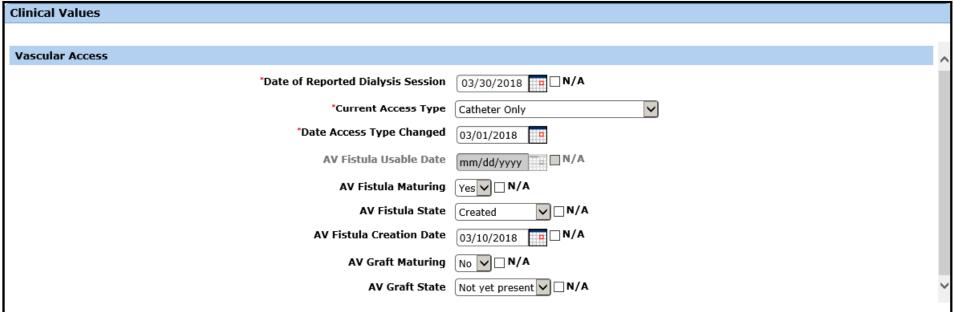


Successfully Submitted Clinical Values



Vascular Access





Vascular Access Successfully Submitted

